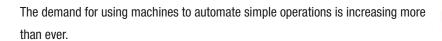
Best Motors for Transport Vehicles

BLV Series Brushless Motors for Smooth Travel, Reduced Size, High Load Capacity, and High Towing Capacity



In particular, many transport vehicles have been used for transport operations in factories and warehouses.

Our **BLV** Series brushless motors satisfy the needs of AGVs and other transport vehicles for speed stability and load capacities.

With capabilities designed for transport vehicles, these motors can contribute to higher operational efficiency at your facilities.

Oriental motor





Prevents weaving while offering smooth travel

High speed stability

The speed difference between the left and right wheels may cause the transport vehicle to weave. A motor with less speed fluctuations can reduce the speed difference between the left and right wheels and helps prevent weaving.

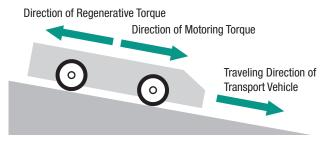


<<Conditions>>

Load: 0-rated torque, rated speed, rated voltage, normal ambient temperature Voltage: Rated voltage +10%, rated speed, no load, normal ambient temperature Temperature: 0-+40°C, rated speed, no load, rated voltage

Stable speed while traveling down a slope

The vector control delivers stable speed control when the vehicle travels down a slope.

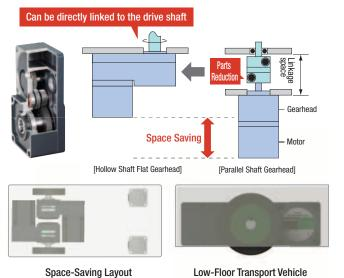


•When the motor shaft is rotated by an external force while the vehicle is traveling down a slope or in case of a sudden stop, regenerative energy is generated. Because the driver is not equipped with a function that processes regenerative energy, the protective function for the power supply and driver may be activated. Use a power supply or battery with adequate output capacity and overvoltage tolerance.

Compact design as well as high load capacity and high towing capacity

Space-saving gear and motor directly connected to the drive shaft

The compact motor features high-rigidity gears that can be directly connected to the drive shaft without using a connecting part, which helps minimize equipment footprint.



Wide Travel Speed Range

Motor shaft speed 80*~4000 r/min

Fast torque increase and high response. This mechanism ensures that the motor drives at a stable speed over its entire speed range from low to high.

*These specifications apply when an **OPX-2A** control module (sold separately) or communication is used for data setting.

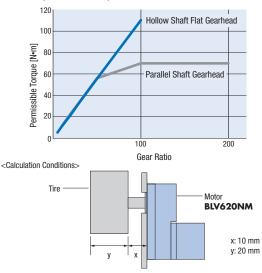
BLV Series 400 W Starting Torque 1.8 Limited Duty Region 0.95 Continuous Duty Region 100 (80*) 1000 2000 3000 4000

Speed [r/min]

High torque and high permissible radial load

The gear motor delivers high torque and high permissible radial load thanks to the rigid gear case design and larger diameter gear bearing.

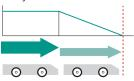
Ounsaturated permissible torque At 400 W, 3000 r/min or less



Precision Stopping and Braking Function

Deceleration Control for Precision Stopping

The motor can be decelerated to a stop. Decelerating the motor to a stop can prevent shock to the equipment or load on the transport vehicle and improve stop position accuracy.



[Measurement Conditions] Motor 400 W Gear ratio 1/30 Wheel diameter 200 mm Measure with the max. permissible load inertria installed on the motor

| Deceleration Control for Precision Stopping |
|---|
| |

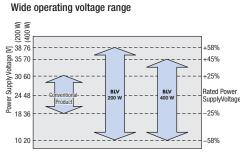
| Vehicle speed before stopping | | (motor shaft speed) | Overrun amount after stop command is entered | |
|-------------------------------|-------------|---------------------|--|--|
| | 62.76 m/min | [3000 r/min] | → 335 mm | |
| | 10.5 m/min | [500 r/min] | → 7.95 mm~9.21 mm | |
| | 1.68 m/min | [80 r/min] | → 0.83 mm~1.88 mm | |

This is a reference value obtained by converting the overrun amount on the motor shaft into the overrun amount on the wheel.

Corresponding to Battery Supply Fluctuations

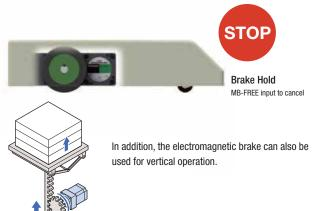
Actions Corresponding to Battery Voltage Fluctuations

A limit is placed on the max. speed according to the input voltage to prevent the motor from stopping due to a dead battery. When the power supply voltage falls below the set level, a warning is output. This warning can prevent the motor from stopping due to a voltage drop and can be used as an indication to recharge the battery.

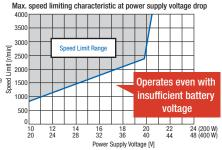


Stopping and Holding with Electromagnetic Brake

Use a motor with a built-in electromagnetic brake to securely hold the stop position of the vehicle while transferring or processing the load.



Continuous operation with reduced speed



Connectable networks via

Network Compatible

Supported Communication Protocol

Wheels on the transport vehicle, conveyor on the transport vehicle, and other axes of motion can be integrated into one system.



Monitoring via Network! •Wheel shaft speed •Undervoltage information •Overload signal

Direct connection with RS-485 (Modbus)



Only th**BLV** Series can be connected when the network converter is used.

Other Functions

Torque Limiting Function

The output torque can be limited to prevent damage to the mechanism or motor. Also, TLC signals are output when the set limiting value is reached. The signals are detected and utilized on the PLC side.



Alarm Output/Warning Output/Monitoring Function

| Alarm | Stops the operation and outputs signals Overload, overheat, overvoltage, undervoltage, etc. |
|------------|---|
| Warning | Outputs signals when a desired value is reached before an alarm is issued. Circuit overheat, undervoltage, overload, etc. |
| Monitoring | Outputs various motor statuses* Actual motor speed, load factor, I/O, alarm, etc. |



BLV Series Product Specifications



| Speed Control Range | (80*) 100~4000 r/min |
|-----------------------------|---|
| Speed Regulation (Load) | ±0.5% (±0.2%*) |
| Output/ Motor Frame Size | 100 W/□90 mm 200 W/□104 mm,400 W/□104 mm |
| Power Supply | 100 W 24 VDC 200 W 24 VDC, 400 W 48 VDC |
| Electromagnetic Brake | Available |
| Speed Setting Method | Potentiometer External DC Voltage Network RS-485 communication ① Modbus (RTU) ② FA network (via converters) |
| Speed Output Type | Resolution: 30 p/r Type: Pulse output, network |
| Torque Limiting | Can be set between 0 \sim 200% of rated torque |

Other DC Input Products



Higher Precision Stopping Capability

Hybrid Control System α_{STEP}



AR/AZ Series (DC input)

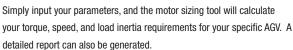
Consider the stepper-motor-based hybrid control system " \mathcal{X}_{STEP} " if precision stopping capability higher than brushless motors is required. The " \mathcal{X}_{STEP} " features high responsiveness with the positioning accuracy of ±0.05° or less. With **AZ** Series, its battery-less absolute sensor <**ABZO**> achieves control that does not require any external sensors. It is equipped with an interface connectable with various host systems and a built-in pulse generator function. A simple sequence can be set and executed without PLC.

* The value when OPX-2A or communication is used.

•When the motor shaft is rotated by an external force applied while the vehicle is traveling down a slope or in case of a sudden stop, regenerative energy is generated. Because the driver is not equipped with a function that processes regenerative energy, the protective function for the power supply and driver may be activated. Use the power supply or battery with adequate output capacity and overvoltage tolerance.

Free

Quick & Easy AGV Motor Sizing Tool Available Online



If you need help with product selection, our knowledgeable technical support engineers will be happy to assist.

1-800-GO-VEXTA (468-3982) (M-F 7:30am CST to 5:00pm PST)

| Unit | | ARV | | |
|-----------------------|------------------|-------------------------|---|------------------------|
| Salect Rauhi) 🕷 Ingja | or 9 Mars | jour jour | di di la companya di seconda di se | mero Pulo Mero Pulo |
| Vehicle | | | | |
| Valicle weight | W ₁ * | R (Excluding the ofteel | Mile Carl Wi Sta | |
| Wheel outer diameter | D1 =[| | tom | |
| Wheel weight | Wps = | Rep. | | |
| Number of wheels | a, | pea | | |